

ThoughtSpot Insight Hours

February, 2025



Speakers



Paul Froggatt
Director, Technical
Architects
ThoughtSpot



Katrina Berke Solutions Consultant ThoughtSpot



Eliza Dee
Customer Success Manager
ThoughtSpot
Host



Nick Cooper
Principal Solutions
Architect
ThoughtSpot



Aditi Dani
Customer Success Manager
ThoughtSpot



Hema Pratapa Co-founder Vitara Charts

Three pillars of Insights Hours

Product spotlight

How-to ThoughtSpot

Community thread

- Hosted last Thursday of every month by ThoughtSpot's GTM team
- Register for one or all sessions
- Ask your questions using Q&A for the Community thread discussions

Agenda

Introductions
Hello from speakers and what we'll cover today

Product spotlight - 10.6 cl release

Katrina Berke

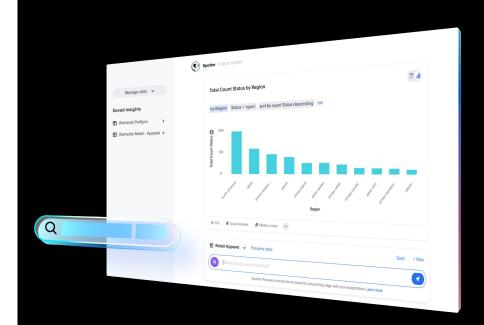
Special Guest: Hema from Vitara
BYOC - latest updates on the charting enhancements

Analyst Studio
Aditi Dani

How to ThoughtSpot - Group aggregates

Nick Cooper

Wrap up & next steps
Eliza Dee



Release Highlights

10.6 cl release highlights



10.6 cl release highlights

- Spotter in Slack
- Show filters & parameters only relevant to Liveboard tabs
- Query Sets Bins
- Passthrough filters for Query Sets

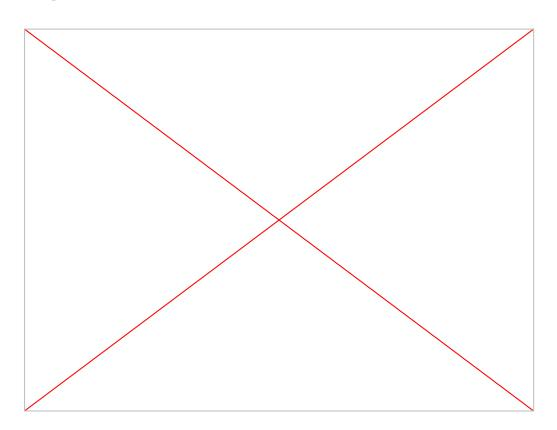


Passthrough filters for Query Sets

You can now pass filters from a query into a set definition without needing to remake the set to include the filter.

You can configure the set's filter behavior from the **TML**, instructing ThoughtSpot to exclude or include specific columns, or to accept all filters by default.


To enable query sets, contact your administrator.



How to

VitaraBring Your Own Charts





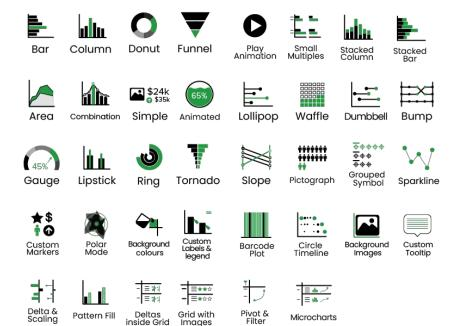
Overview of VitaraCharts



Hema PratapaCo-founder
VitaraCharts



What is VitaraCharts



Founded in 2014 by two ex-Microstrategy employees

Specialize in offering a suite of charts for BI platforms like MicroStrategy, Power BI, and now ThoughtSpot

Serve customers in over 20 countries worldwide across retail, healthcare, finance, HR, supply chain, manufacturing and public sector

What is VitaraCharts?



Why Choose VitaraCharts?




Plug-N-Play

Zero coding, ready to use visuals with interactive editor



Easy Licensing

Flexible license scheme to match customer environment



Fully Supported

Software maintenance, upgrades and technical support included

20+

Library of Charts

20+ new charts and all future chart additions included in the package

VitaraCharts: Current and Future

Existing Charts


Bar Chart	Ring Chart
Line Chart	Radar Chart
Stacked Bar	Area Chart
Stacked Column	Gauge
Combination charts	Animated Gauge
Donut chart (Pie)	Funnel Chart
Trellis Chart	Slope Chart
Tornado Chart	Advanced Grid
Dumbbell Chart	Grouped Symbol chart
Lipstick Chart	Grid inside Grid
Waffle chart	Grid with Pivot
Simple KPI	Grid with microcharts

Common Features

- Play Animation for all basic charts
- Custom Labels
- Custom Tooltips
- Custom Images and markers
- Polar Mode
- Pattern Fill
- Background Colors
- Plotlines

Phase 2 and Beyond

- Gantt (Column Range)
- Waterfall Chart
- Vertical Waterfall chart
- Calendar Chart
- Sankey Chart
- Bullet Chart
- Dynamic Text
- Word Cloud
- Histogram
- Packed Bubble
- Mekko Chart
- Bubble Chart



Vitaracharts Examples

Vitara Images in Grid

reg	cou	item	Month(† product	store	Rating	Score	Profit LY	Sales LY	Total sales	Profit
West	Clark	tyne Underwe	Apr 2021	Active boxer briefs	Nevada (89052)	*****	\$\$\$\$\$\$\$\$\$\$\$\$	\$3,503.506	\$1,283.369	0 2,345.226	4,451.518
East	Suffoll	Underwe	Apr 2021	Active boxer briefs	Massachusetts (02215)	****	\$\$\$\$\$	\$2,006.561	\$348.186	943.475	4,919.604
South	DeKal	Underwe	Apr 2021	Active boxer briefs	Georgia (30329)	*****	\$\$\$\$\$\$\$	\$308.31	\$625.137	0 808.73	1,419.55
South	El Pas	Underwe	Apr 2021	Active boxer briefs	Colorado (80920)	*****	\$\$\$	\$330.284	\$349.699	673.907	6 539.811
East	Middle	Shorts	Apr 2021	Active boy shorts	Massachusetts (01701)	*		\$20.035	\$19.869	6 48.932	1 39.657
Midwe	Cook	Shorts	Apr 2021	Active boy shorts	Illinois (60062)	****	\$\$\$\$	\$158.867	\$161.666	244.66	655.98
East	Carrol	Shorts	Apr 2021	Active boy shorts	New Hampshire (03860)	*****	\$\$\$\$\$\$	\$414.256	\$383.894	0 782.873	2,074.338
Midwe	Cook	Underwe	Apr 2021	Active briefs	Illinois (60062)	***	\$\$\$	\$671.379	\$151.246	2 96.543	6 503.027
Midwe	St. Lo	Underwe	Apr 2021	Active briefs	Missouri (63144)	*****	sssssssssssssssss	\$7,191.696	\$602.691	0 1,428.791	5,919.477
East	New (Underwe	Apr 2021	Active briefs	Delaware (19702)	***	\$\$	\$397.659	\$141.927	215.644	213.893
Midwe	Washt	Underwe	Apr 2021	Active classic boxers	Michigan (48103)	*****	\$\$\$\$	\$1,973.33	\$203.446	0 431.327	1,128.764
West	Yellow	Underwe	Apr 2021	Active classic boxers	Montana (59106)	*****	ssssssssss	\$2,319.879	\$697.836	0 1,267.045	3,198.321
West	Clark	Underwe	Apr 2021	Active mesh bra	Nevada (89145)	*****	sssssssssssssssss	\$4,726.92	\$3,124.099	6,664.307	14,913.668
South	Marico	Underwe	Apr 2021	Active sport boxer briefs	Arizona (85226)	****	\$\$\$\$\$\$	\$713.961	\$294.047	0 458.276	1 922.213
West	Ada C	Underwe	Apr 2021	Active sport boxer briefs	Idaho (83704)	***	\$\$	\$192.962	\$116.597	188.721	4 923.148
Grand						9,839.723	4,955.402	4,576,965.711	784,507.066	1,570,620.363	4,513,063.019

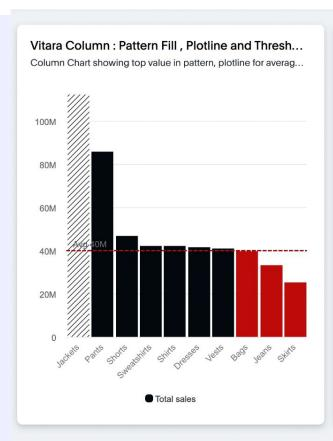
Vitara Table in Cell

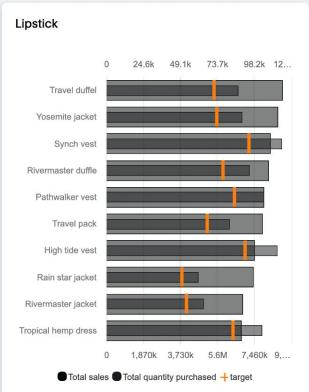
region	county	item type	target	Month(date)	Total sales	Profit	Sales LY	1	Growth	Target LY	Profit LY
West	Ada Coun	Swimwear	194.4	Apr 2021	5,390.151	38,772.565	\$2,581.747		2,552.74	59.722	117,183.841
					Profit 38,772.565		Profit LY 117	7,183.841			
					Target 2,552.74		Target LY 59.	722			
East	New Cast	Shirts	627.2	Apr 2021	16,730.168	133,670.592	\$8,083.411		8,522.14	553.338	57,649.049
					Profit 133,670.592		Profit LY 57,0	649.049			
					Target 8,522.14		Target LY 553	3.338			
West	Gallatin C	Sweatshirts	1,390.4	Apr 2021	75,908.508	151,381.845	\$40,022.26		37,295.083	996.226	126,673.289
					Profit 151,381.845		Profit LY 126	6,673.289			
					Target 37,295.083		Target LY 996	6.226			<u> </u>
Southwest	El Paso C	Headwear	213.6	Apr 2021	7,703.15	141,198.222	\$3,688.109		3,379.148	117.961	5,600.476
					Profit 141,198.222		Profit LY 5,60	00.476			
					Target 3,379.148		Target LY 117	7.961			,
East	Suffolk Co	Jackets	680	Apr 2021	78,629.109	134,638.154	\$38,509.454		39,195.764	235.58	32,956.003
					Profit 134,638.154		Profit LY 32,9	956.003			
					Target 39,195.764		Target LY 235	5.58			
East	Suffolk Co	Vests	239.2	Apr 2021	22,047.714	7,971.761	\$11,167.886		9,999.915	124.575	8,454.16
					Profit 7,971.761		Profit LY 8,45	54.16			

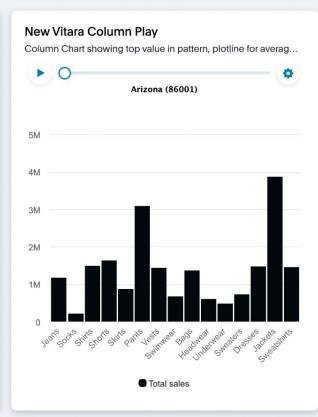
Vitara Microcharts

Group	↑ store	item type	product	target	Sales LY	Month(date)	Total sales	Profit	Growth
> Southwest				2,249.6	65,008.98			351,800.876	
> East				7,421.6	208,716.86		li	1,136,996.874	
> West				11,666.4	342,833.63		.lla.	1,715,245.749	
∨ Midwest				4,850.4	145,191.78		da.	1,205,020.605	<u></u>
> Cook County				1,238.4	38,398.61		78,335.35	180,548.657	41,186.531
✓ St. Louis County				2,531.2	74,624.88		158,674.45	812,413.525	80,181.153
	Missouri (63144	Shirts	Shooting star t-	4.8	63.74	Apr 2021	96.096	8,375.33	43.144
	Missouri (63144	Jackets	Rivermaster jac	60	4,064.103	Apr 2021	8,336.237	6 1,133.075	4,316.531
	Missouri (63144	Shirts	Amalfi coast top	21.6	1 265.815	Apr 2021	505.791	1,861.558	328.178
	Missouri (63144	Jackets	Rain star jacket	51.2	0 4,199.384	Apr 2021	7,703.28	4,968.822	4,386.167
	Missouri (63144	Sweatshirts	Reef hoody	140	3,277.446	Apr 2021	7,426.835	20,867.557	2,998.532
	Missouri (63144	Swimwear	Cannes top	16	123.884	Apr 2021	404.612	3,367.967	98.889
	Missouri (63144	Sweaters	Baby striped ca	44.8	1 916.568	Apr 2021	1,890.2	38,118.971	960.69
	Missouri (63144	Jeans	Relax fit organic	121.6	0 4,353.964	Apr 2021	8,822.333	7,361.392	5,175.891
	Missouri (63144	Bags	Travel duffel	104	6 5,235.513	Apr 2021	13,344.474	1 40,313.415	5,717.62
	Missouri (63144	Socks	Hi-tech lw endu	80	6 528.729	Apr 2021	1,191.684	7,053.341	553.305
	Missouri (63144	Headwear	Fisherman cap	20	304.826	Apr 2021	708.669	3,403.535	408.296
Grand Totals				27,064.0	782,712.17		1,590,237.86	4,581,426.200	801,969.351

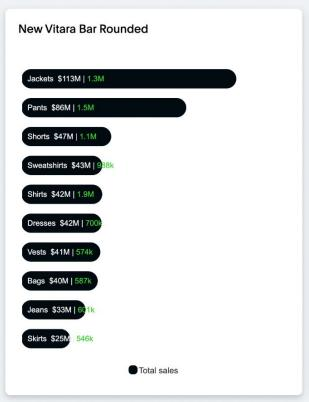
Vitara Column Charts

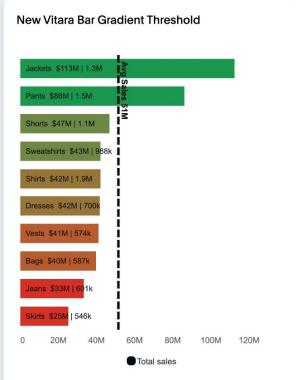


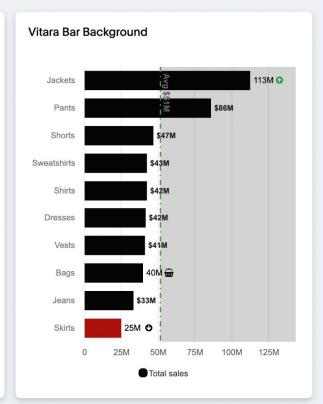




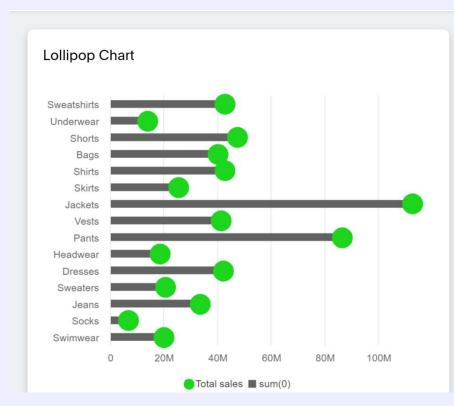
Vitara Bar Charts

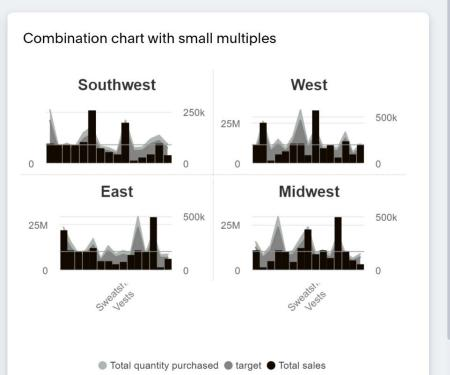






Vitara Lollipop and Combination Charts

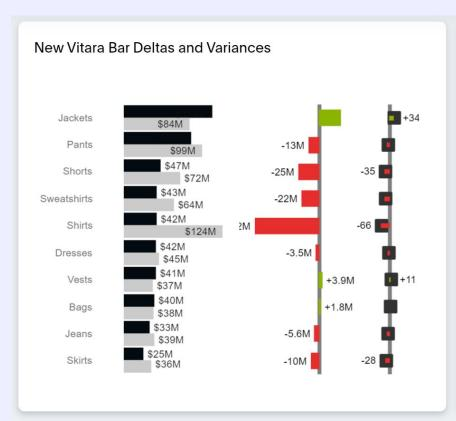


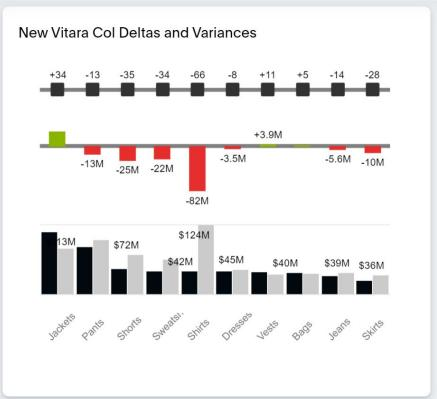


Vitara Waffle, Pictograph, Grouped Symbol Charts

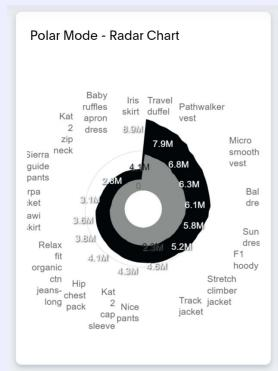


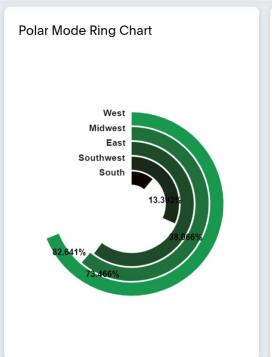
Vitara Delta and Variance

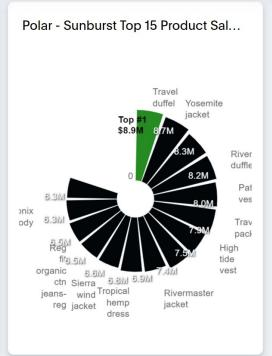




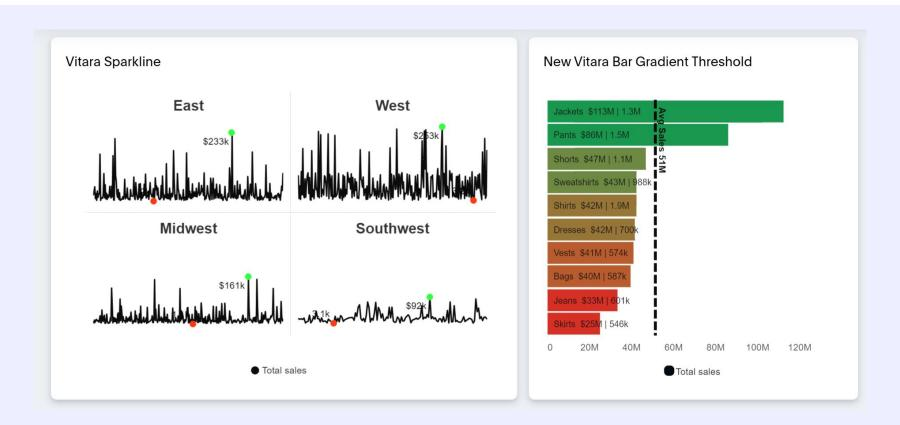
Vitara Polar Mode: Ring and Radar charts







Vitara Small Multiples- Sparkline Chart



How to

Analyst Studio



Connections in Analyst Studio

Databases supported in ThoughtSpot and Analyst Studio								
Amazon Athena	Dremio	Presto	Azure SQL Database					
Amazon Aurora MySQL	Google AlloyDB for PostgreSQL	SAP HANA	Databricks					
Amazon Aurora PostgreSQL	Google BigQuery	SingleStore	Denodo					
Amazon RDS MySQL	Google Cloud SQL for MySQL	Snowflake	Oracle ADW					
Amazon RDS PostgreSQL	Google Cloud SQL for PostgreSQL	Starburst	PostgreSQL					
Amazon Redshift	Google Cloud SQL for SQL Server	Teradata	Microsoft SQL Server					
Azure Synapse	MySQL	Trino	Hive					

Connections in Analyst Studio

Database	Supported in ThoughtSpot?	Supported through Analyst Studio?	Notes
dbt Semantic Layer	FALSE	TRUE	
Looker SQL	TRUE	TRUE	
Oracle	TRUE	TRUE	
ClickHouse	TRUE	TRUE	
Impala	TRUE	TRUE	
Vertica	FALSE	TRUE	
Treasure Data	FALSE	TRUE	
Apache Druid	FALSE	TRUE	
Arrow Flight SQL	FALSE	TRUE	
Google Sheets	FALSE	TRUE	
Cube	FALSE	TRUE	
Mother Duck	FALSE	FALSE	In progress
Apache Pinot	FALSE	FALSE	In progress
Iomete	FALSE	FALSE	In progress
Rest APIs using Python	FALSE	TRUE	

dbt Integration

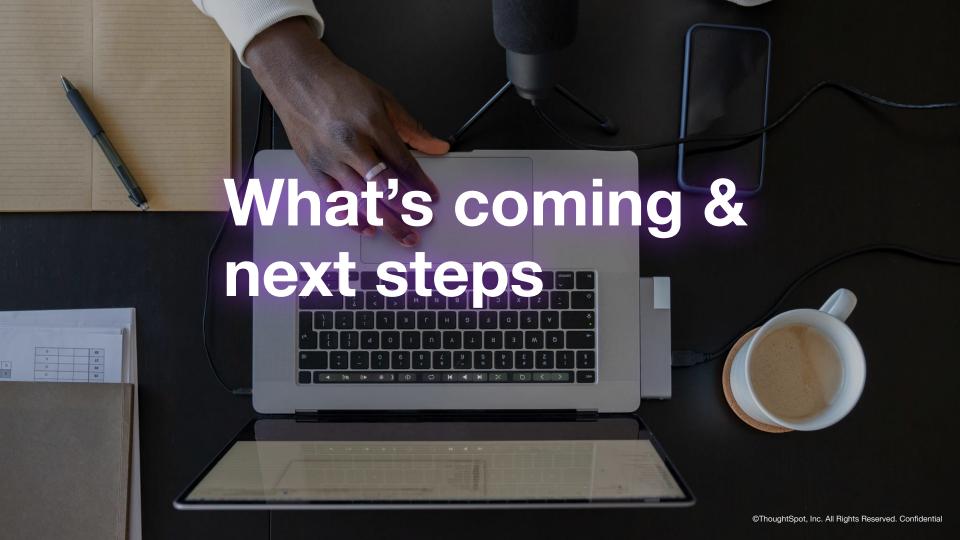
ThoughSpot known limitations:

- By default, you can only connect to a maximum of 4 dbt folders at a time.
- You must import at least 1 table.
- Integration with dbt is certified only for Amazon Redshift, Databricks, Google BigQuery, and Snowflake connections.
- If you make changes to your dbt models in dbt, ThoughtSpot does not automatically reflect those changes. You must integrate with dbt again. This may affect changes you made to the tables and Worksheets in ThoughtSpot.

How to

Group aggregates





Gen Al Week

3 March-6 March, 2025

Gen Al Week

Join our 80,000 strong community of women and allies in data!

From entry-level or career transitioning through to senior management, there is a place for everyone in the Women in Data® community. Belonging to the community will enable you to:

Be the **first to know about upcoming events** where you can connect, engage and belong to our community. Including WiD meet ups, mentoring events and conferences - to name a few! As well as **an exclusive link to enter the ballot** to attend the largest female data event, hosted annually by Women in Data®.

Learn about opportunities to get involved for professional networking and development, including event volunteering roles, speaking opportunities and roles within our initiatives.

Join our community!

Got questions? Contact our Community Director, Emma Randall: emma@womenindata.co.uk







Join us in the US - Booth 500



ThoughtSpot at Gartner Data & Analytics Summit

See you next month!

March 27th
INSIGHTS HOUR 2025

